

TAIEX - EU MEMBER STATES FLASH REPORT Half-yearly statistics

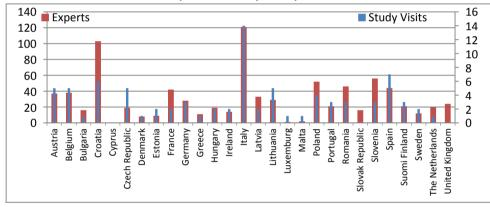
Dear National Contact Point, we are glad to share with you some key statistics on the use of Member States' expertise. The data provided cover the first semester of 2019.

	TΛΙΕΥ	one	ratio	nc in	the fi	rst semester o	f 201	9			
	_	_	atio				_	<i>3</i>	0	0	
Albania	AL	10	/	4		Libya	LY	1	0	0	0
Algeria	DZ	1	0	0	0	Moldova	MD	11	6	2	0
Armenia	AM	1	0	0	0	Montenegro	ME	24	9	6	0
Azerbaijan	AZ	7	2	8	0	Morocco	MA	0	3	0	0
Belarus	BY	1	2	4	0	North Macedonia	MK	20	8	4	2
Bosnia and Herzegovina	BA	16	10	11	1	Palestine**	PA	2	1	1	0
Egypt	EG	4	1	2	0	Tunisia	TN	1	6	4	0
Serbia	RS	16	3	5	4	Turkey	TR	5	7	5	0
Georgia	GE	2	2	1	0	Turkish Cypriot community ¹	TCc	74	1	1	14
Israel	IL	1	3	5	0	Ukraine	UA	7	4	9	0
Jordan	JO	3	0	2	0	Multi-country		0	0	15	2
Kosovo*	KS	23	8	1	0						
Lebanon	LB	3	1	2	0	TOTAL		233	84	92	23
Expert Mission			Study	Visit		Workshop		Work	from ho	me	

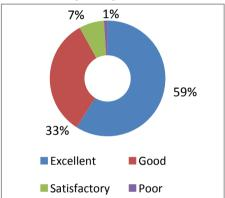
Number of operations per area	
Justice and Home Affairs	96
Internal Market	60
Agriculture and Food Safety	97
Environment, Transport, Telecommunications	89
Aid to the Turkish Cypriot community	90
TOTAL	432



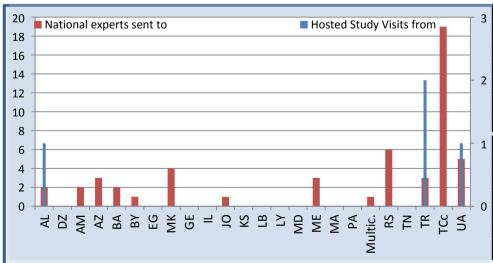
Number of Experts and Study Visits per Member State







FOCUS ON Poland



Gender Data Experts 11 Mr ■ Ms

Number of Study Visits per area

e and Food Safety	Agri
Telecommunications	Environment, Trans
Cypriot community	Aid to the Tur
TOTAL	
perts per area	Number of nation
and Home Affairs	Ji
Internal Market	
Internal Market Te and Food Safety	Agri
re and Food Safety	Environment, Trans

^{*} This designation is without prejudice to positions on status and is in line with UNSCR 1244/1999 and the ICJ Opinion on the Kosovo Declaration of Independence

^{**} This designation shall not be construed as recognition of a State of Palestine and is without prejudice to the individual positions of the Member States on this issue

¹ In accordance with Council Regulation 389/2006